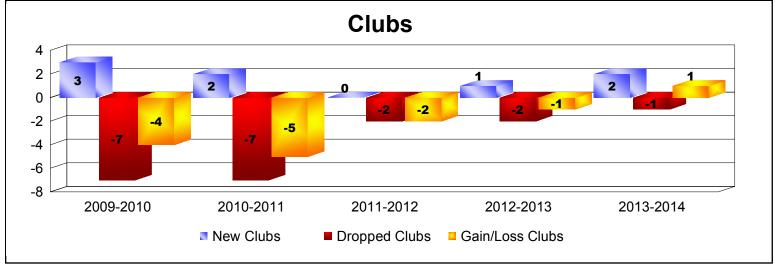
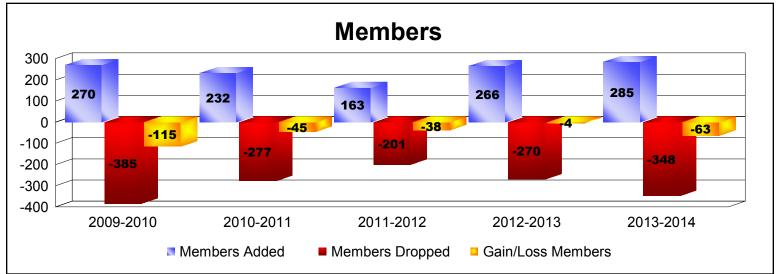
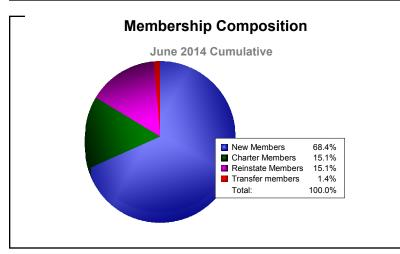
District 310 D

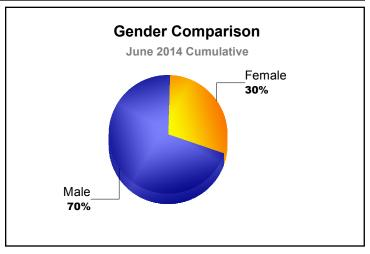
As of June 2014 Cumulative

Year	New Clubs	Dropped Clubs	Gain/ Loss Clubs	New Members	Charter Members	Reinstate Members	Transfer Members	Total Member Added	Total Members Dropped	Gain/ Loss Members
2009-2010	3	-7	-4	181	60	15	14	270	-385	-115
2010-2011	2	-7	-5	150	51	18	13	232	-277	-45
2011-2012	0	-2	-2	143	0	8	12	163	-201	-38
2012-2013	1	-2	-1	166	29	68	3	266	-270	-4
2013-2014	2	-1	1	195	43	43	4	285	-348	-63
Average	2	-4	-2	167	37	30	9	243	-296	-53









MBR0065 Page 1 of 1 9/2/2014 12:30:18PM